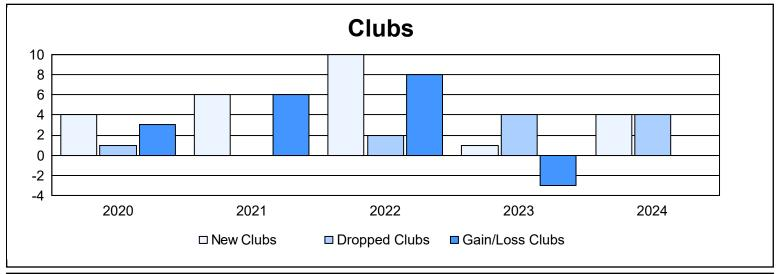
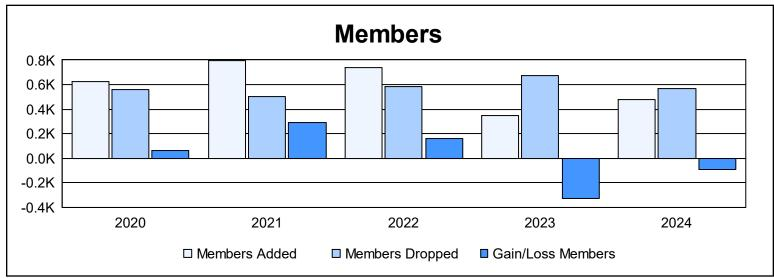
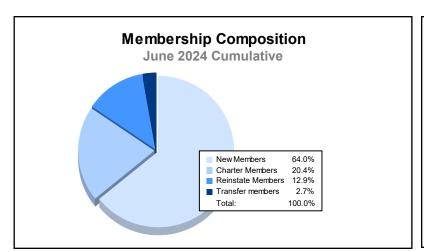
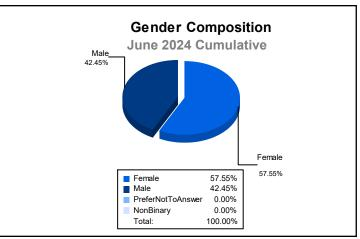
District H 1 As of June 2024 Cumulative

Year	New Clubs	Dropped Clubs	Gain/ Loss Clubs	New Members	Charter Members	Reinstate Members	Transfer Members	Total Member Added	Total Members Dropped	Gain/ Loss Members
2019-2020	4	1	3	420	138	39	25	622	560	62
2020-2021	6	0	6	538	183	59	13	793	500	293
2021-2022	10	2	8	420	268	34	18	740	583	157
2022-2023	1	4	-3	254	56	28	8	346	672	-326
2023-2024	4	4	0	308	98	62	13	481	570	-89
Average	5	2	3	388	149	44	15	596	577	19









MBR0065 Page 2 of 2 8/14/2024 5:23:33PM